






400-420W

SK9609M(HV)C-U

MONO 10BB Half-Cut Bifacial Module





Half-Cut technique leads to increased power output

Compared with the whole cell, the current of half cell is halved, the heat loss is reduced, the hot spot temperature is reduced, and the power can be effectively increased



Series-parallel wiring mode results in reduced shading loss

Series-parallel wiring will not only reduce power lows from shade but also improves the effective use of supports and space.



Excellent temperature performance

The temperature of HC module is 1.6 °C lower than that of the conventional module under the same working condition, which results less power loss.



Reduced encapsulation loss due to reduced current

HC module is of lower current and lower CTM loss at around 0.2%.







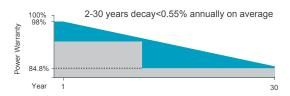


LINEAR PERFORMANCE WARRANTY

15

Product warranty on materials and workmanship

Linear power output warranty



CERTIFICATES

ISO 9001: 2015

Quality Management System

ISO 14001: 2015

Environmental Management System

IEC 61215 / IEC 61730 / UL 61730

ISO 45001: 2018 Occupational Health & Safety Managemnet System

*Certification requirements vary in different markets, please consult with Akcome USA sales team for appropriate certification



ELECTRICAL PARAMETERS @ STC

Max. Power Output Pmax (W)	395	400	405	410	415
Power Tolerance	0~+3%	0~+3%	0~+3%	0~+3%	0~+3%
Max. Power Voltage Vmp (V)	31.09	31.26	31.43	31.60	31.77
Max. Power Current Imp (A)	12.70	12.80	12.89	12.98	13.06
Open Circuit Voltage Voc (V)	37.00	37.20	37.40	37.60	37.80
Short Circuit Current Isc (A)	13.43	13.54	13.66	13.77	13.87
Module Efficiency (%)	20.2	20.5	20.7	21.1	21.3

^{*}STC (Standard Test Condition): Irradiance 1000W/m² , Cell Temperature 25°C, Air Mass 1.5 *Measurement Tolerance ($\pm 3.0\%$)

ELECTRICAL PARAMETERS @ NOCT

Max. Power Output Pmax (W)	295	299	303	307	311
Max. Power Voltage Vmp (V)	28.98	29.13	29.29	29.45	29.61
Max. Power Current Imp (A)	10.19	10.26	10.33	10.41	10.49
Open Circuit Voltage Voc (V)	34.97	35.15	35.34	35.53	35.72
Short Circuit Current Isc (A)	10.89	10.99	11.08	11.17	11.26

 $[*]NOCT (Nominal \ Operating \ Cell \ Temperature): \ Irradiance \ 800 \ W/m^2 \ , \ Ambient \ Temperature \ 20^{\circ}C \ , \ Wind \ Speed \ 1 m/s$

TEMPERATURE COEFFICIENTS

Temperature Coefficients of Pmp	-0.35%/ ℃
Temperature Coefficients of Voc	-0.27%/ ℃
Temperature Coefficients of Isc	+0.045%/

MECHANICAL PARAMETERS

Cell Type	Mono 182x91mm
Number of Cells	108pcs(6x18)
Dimensions (L*W*H)	1722x1134x30mm
Weight	21.0kg
Frame	Anodised Aluminum
Junction Box	IP68, 3 bypass diodes
Cable, Length	4.0mm², 300mm

OPERATING CONDITION

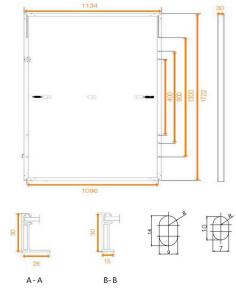
Maximum System Voltage(V)	1000(DC)	1500(DC)	
Operating Temperature(°C)	-40~+85		
Max. Wind Load / Snow Load(Pa)	2400/5400		
Max. Series Fuse Rating(A)	25		
Fire Rating	Cla	ss C	
NOCT	41±2°C		

PACKAGE INFORMATION

Container 40'HQ	936pcs		
Quantity / Pallet	36pcs		
Package size: 1750×1120×1254mm;	Net weight: 756kg;	Gross weight: 798kg	

Ver: 20230827-1

ASSEMBLY DRAWING (Unit:mm)



I-V CURVES

